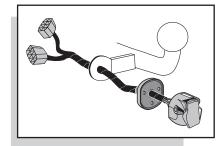

OP-029-BE

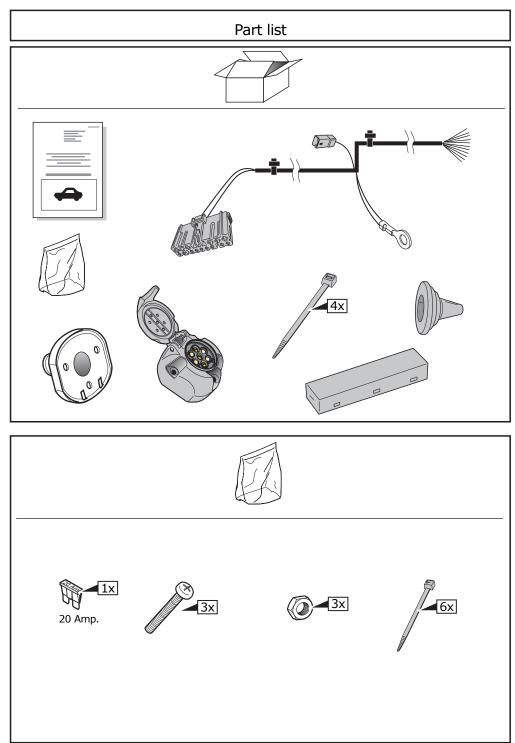


Fitting instructions electric wiringkit towbar with 12-N socket up to DIN/ISO norm 1724

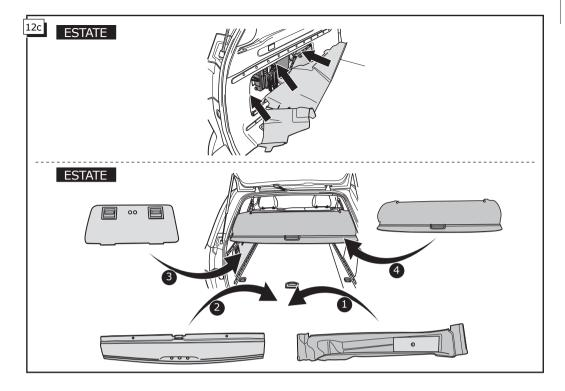
VAUXHALL VECTRA C Hatchback June 2002-VAUXHALL VECTRA C Saloon June 2002-VAUXHALL VECTRA C Estate December 2002-VAUXHALL C SIGNUM 2003-



Part No.: OP-029-BE



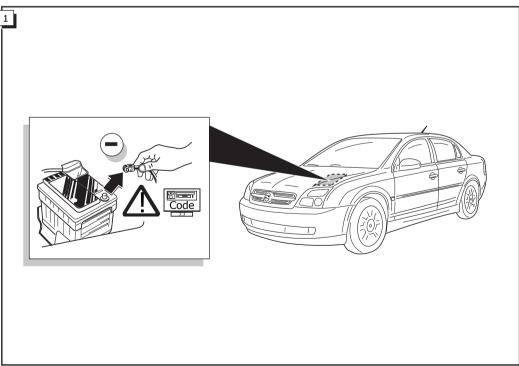
© ECS Electronics B.V. 2004

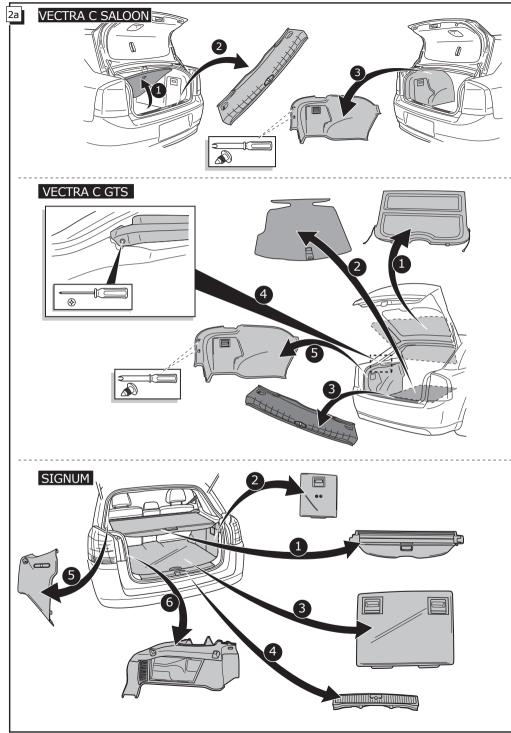


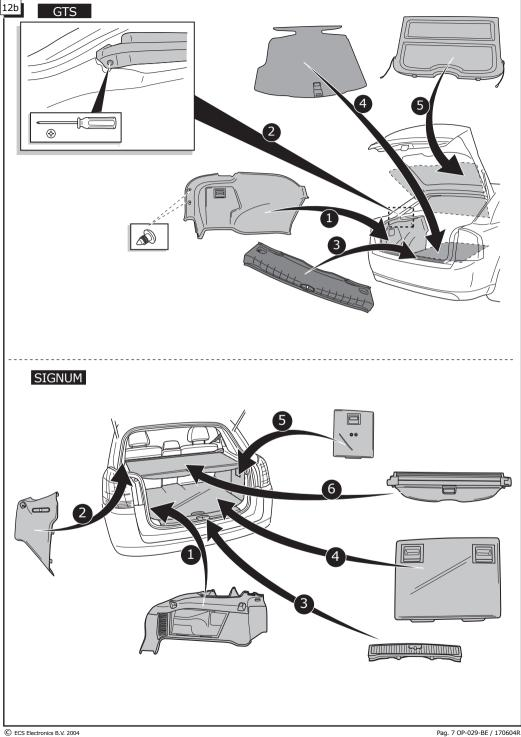
DISCLAIMER

 We would expressly point out that assembly not carried out properly by a competent installer will result in cancellation of any right to damage compensation, in particular those arising by virtue of the product liability act.

- Contents of these kits and their fitting manuals are subject to alteration without notice, please ensure that these instructions are read and fully understood before commencing installation.
- Do not overload circuits; the maximum loads per connection are detailed in this manual.

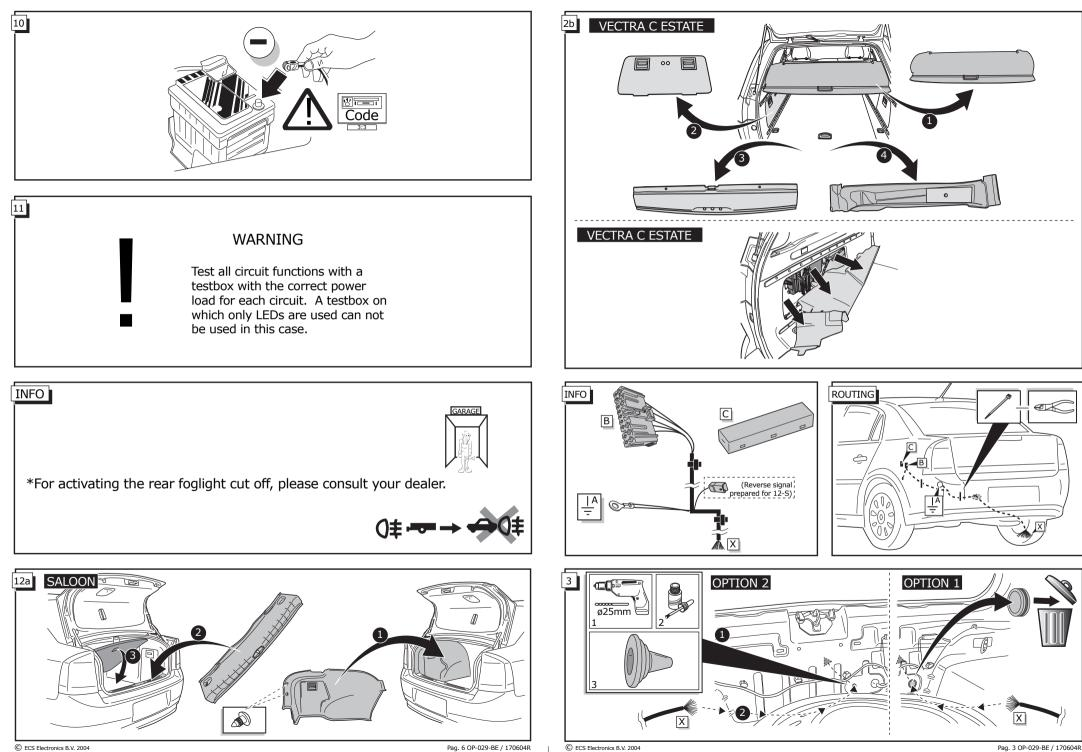






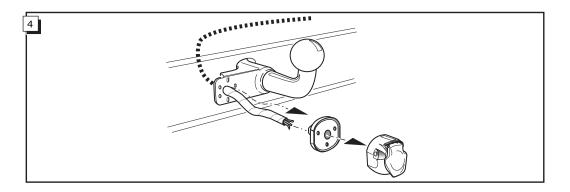
Pag. 2 OP-029-BE / 170604R

Pag. 7 OP-029-BE / 170604R

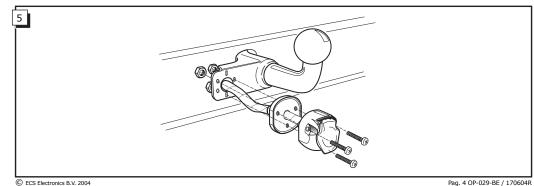


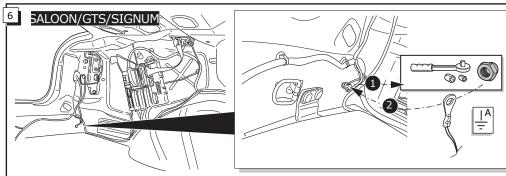
Pag. 3 OP-029-BE / 170604R

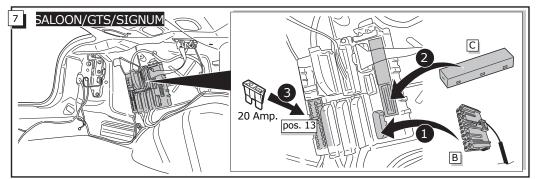
C ECS Electronics B.V. 2004

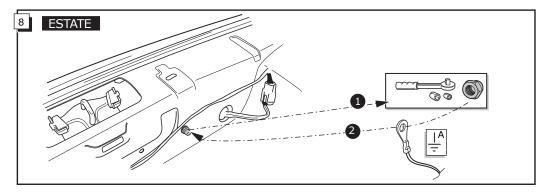


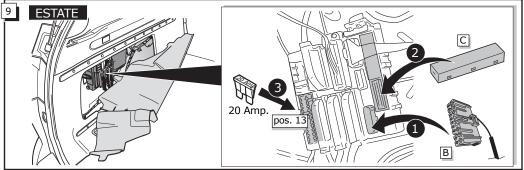
Socket connection				
	INFO			
	DIN/ISO 1724		GB	Pmax
	Ŷ	1/L	yellow	21W
	↔ 0≢	2	blue	2x21W
	<u> </u>	3/31	white	
	⇔	4/R	green	21W
	-Ŏ-	5/58-R	brown	52W
	STOP	6/54	red	3x21W
	- <u>'</u> Ö҉-	7/58-L	black	52W











© ECS Electronics B.V. 2004

INFO